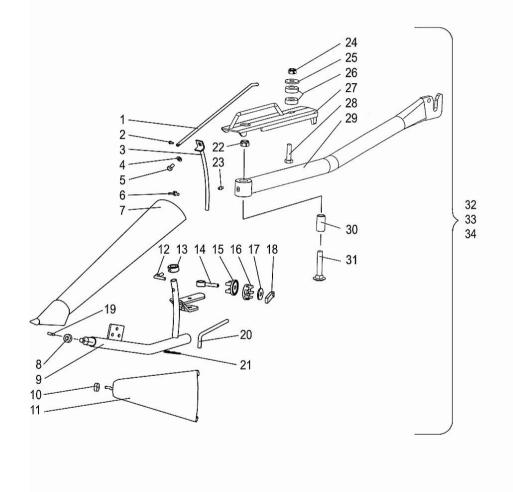
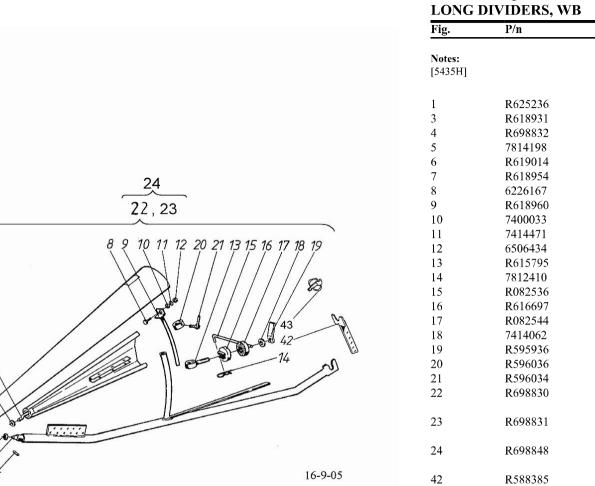
Ref: 51.00.0

Section: Cutting table and feeding elevator FOLDING STRAW WALKER

Fig.	P/n	QTY	Name
Notes:			
[5435H]			
[545511]			
1	R702528	1	rod
2	6210667	1	screw
3	R702524	1	rod
4	7400033	1	washer
5	6226167	1	screw
6	6290034	1	screw
7	R702516	1	plate
8	R618931	1	shock absorber
9	R702502	1	tube
10	R619014	1	shock absorber
11	R702521	1	small guard
12	R596034	1	screw
13	R596036	1	ring
14	R615795	1	screw
15	R616697	1	adjustable tensioner
16	R082544	1	adjustable tensioner
17	7414062	1	washer
18	R595936	1	nut
19	7814198	1	pin
20	R082536	1	adjustable tensioner
21	7812410	1	pin
22	6594238	1	nut
23	0252405	1	grease gun
24	6594148	1	nut
25	7414059	1	washer
26	R618931	1	shock absorber
27	R702540	1	handle
28	6226767	1	screw
29	R702508	1	hook
30	R702539	1	bushing
31	6771844	1	screw
32	R702500	1	separator
			RIGHT-HAND SIDE
33	R702501	1	separator
			LEFT-HAND SIDE
34	R702485	1	separator - KIT
			INCLUDES 32, 33





43

7814285

6 7

345

Section: C	Ref: 51.00.1			
LONG E Fig.	DIVIDERS, WB	QTY	Name	
Notes: [5435H]				
1	R625236	1	cover	
3	R618931	2	shock absorber	
4	R698832	2	tube	
5	7814198	2	pin	
6	R619014	4	shock absorber	
7	R618954	2	rod	
8	6226167	2	screw	
9	R618960	2	rod	
10	7400033	2	washer	
11	7414471	2	washer	
12	6506434	4	nut	
13	R615795	2	screw	
14	7812410	2	pin	
15	R082536	2	adjustable tensioner	
16	R616697	2	adjustable tensioner	
17	R082544	2	adjustable tensioner	
18	7414062	2	washer	
19	R595936	4	nut	
20	R596036	2	ring	
21	R596034	2	screw	
		-		

separator

separator

separator

plate

pin

LEFT-HAND SIDE

RIGHT-HAND SIDE

INCLUDES 23, 24

1

1

1

2

2

Ref: 51.00.2

Section: Cutting table and feeding elevator

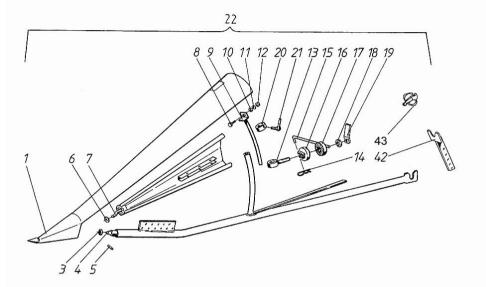
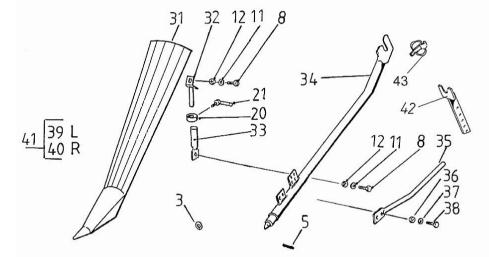


Fig.	P/n	QTY	Name
Notes: [5435H]			
1	R625236	1	cover LEFT-HAND SIDE
2	R625237	1	cover RIGHT-HAND SIDE
3	R618931	2	shock absorber
4	R618968	2	tube
5	7814198	2	pin
6	R619014	4	shock absorber
7	R618954	2	rod
8	6226167	2	screw
9	R618960	2	rod
10	7400033	2	washer
11	7414471	2	washer
12	6506434	4	nut
13	R615795	2	screw
14	7812410	2	pin
15	R082536	2	adjustable tensioner
16	R616697	2	adjustable tensioner
17	R082544	2	adjustable tensioner
18	7414062	2	washer
19	R595936	4	nut
20	R596036	2	ring
21	R596034	2	screw
22	R640998	1	separator
42	R588385	2	plate
43	7814285	2	pin



	Cutting table and fe	-	or Ref: 51.	00.0
Fig.	P/n	QTY	Name	
Notes: [5435H]				
3	R618931	2	shock absorber	
5	7814198	2	pin	
8	6226167	2	screw	
11	7414471	2	washer	
12	6506434	4	nut	
20	R596036	2	ring	
21	R596034	2	screw	
31	R679079	1	cover	
32	R679089	1	pin	
33	R679087	1	support	
34	R698837	1	tube	
35	R699884	1	stay	
36	6506234	2	nut	
37	7414469	2	washer	
38	6221267	4	screw	
39	R698835	1	separator	
			LEFT-HAND SIDE	
40	R698836	1	separator RIGHT-HAND SIDE	
41	R698849	1	separator - KIT INCLUDES 39, 40	
42	R588385	2	plate	
43	7814285	2	pin	



			5435H COM3	
	Cutting table and fe	-	or	Ref: 51.00.4
Fig.	P/n	QTY	Name	
Notes: [5435H]				
3	R618931	2	shock absorber	
5	7814198	2	pin	
8	6226167	2	screw	
11	7414471	2	washer	
12	6506434	4	nut	
20	R596036	2	ring	
21	R596034	2	screw	
31	R679079	1	cover	
32	R679089	1	pin	
33	R679087	1	support	
34	R679076	2	tube	
35	R699884	1	stay	
36	6506234	2	nut	
37	7414469	2	washer	
38	6221267	4	screw	
41	R679083	1	separator - KIT	
42	R588385	2	plate	
43	7814285	2	pin	

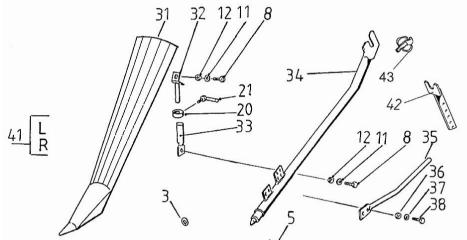
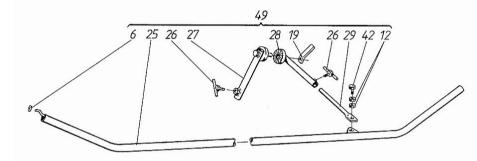
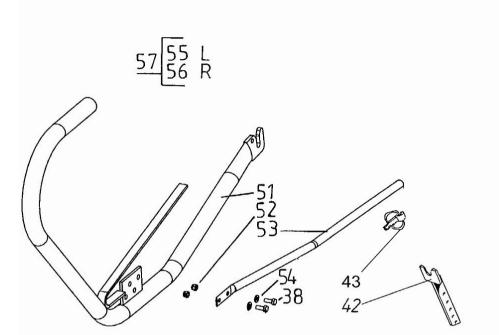


Fig.	P/n	QTY	Name	
Notes: [5435H]				
6	R619014	4	shock absorber	
12	6506434	4	nut	
19	R595936	4	nut	
25	R618963	1	tube	
25	R652141	1	tube	
			For Norway	
26	R596035	4	screw	
27	R595864	2	support	
28	R595865	2	tube	
29	R082550	2	adjustable tensioner	
42	6226977	2	screw	
49	R643603	1	adjustable tensioner	



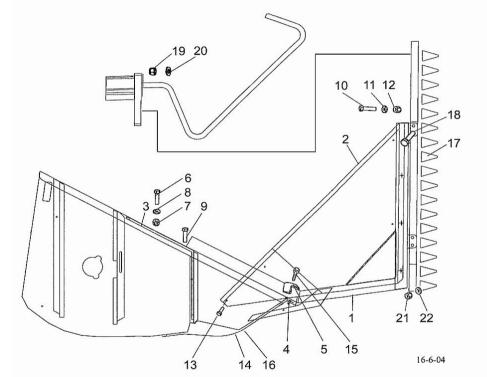


Section: C BOW DI	utting table and fe	or F	Ref: 51.00.6	
Fig.	P/n	QTY	Name	
Notes: [5435H]				
38	6221267	4	screw	
42	R588385	2	plate	
43	7814285	2	pin	
51	R698840	1	tube	
52	6594048	2	nut	
53	R683151	1	tube	
54	7400032	2	washer	
55	R698841	1	tube LEFT-HAND SIDE	
56	R698842	1	tube RIGHT-HAND SIDE	
57	R698850	1	tube - KIT INCLUDES 55, 56	

Ref: 51.00.7

Section: Cutting table and feeding elevator **VERTICAL BLADES, DX/RH/RE**

Fig.	P/n	QTY	Name	
Notes:				
[5435H]				
1	R693509	1	support	
2	R693516	1	plate	
3	R693522	1	support	
4	R693507	1	clamp	
5	R693508	1	clamp	
6	6226367	7	screw	
7	6594148	24	nut	
8	7400033	24	washer	
9	6226567	4	screw	
10	6212877	4	screw	
11	7400030	9	washer	
12	6593838	5	nut	
13	6210667	1	screw	
14	6763544	9	screw	
15	6228977	2	screw	
16	R693518	1	support	
17	0493084	1	blade	
18	6226967	2	screw	
19	6594038	2	nut	
20	7400032	2	washer	
21	6506234	2	nut	
22	7414469	2	washer	



Name

support

plate support

clamp

clamp

screw

washer

screw

screw

screw

washer

screw

blade

screw nut washer

nut

washer

nut

nut

QTY

1 1

1

1

1 5

11

11

4

2

4

5

9

1

1

2 2 2

2

2

Ref: 51.00.8

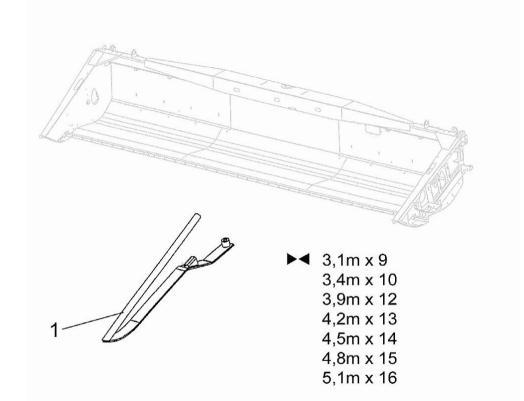
Section: Cutting table and feeding elevator VERTICAL BLADES, SX/LH/LI

P/n

Fig.

	Notes: [5435H]	
17 18 10 12 13 11 11 10 12 13 11 10 10 9 3 6 7 0 0 0 0 0 0 0 0 0 0	1 2 3 4 5 6 7 8 9 10 11 12 13 14 15 16 17 18 19 20	R693520 R693523 R693521 R693507 R693508 6226367 6594148 7400033 6226567 6228977 6212877 6593838 7400030 6210667 0493084 6226967 6594038 7400032 6506234 7414469

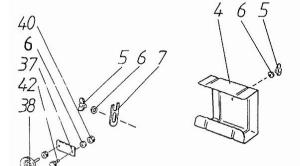
	Section: Cutting table and feeding elevator EARLIFTERS			Ref: 51.00.9
Fig.	P/n	QTY	Name	
Notes: [5435H]				
1	0498864	9	earlifter L = mt. 3,1	

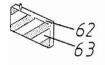


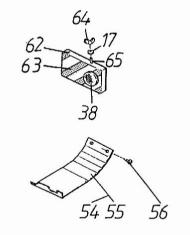
Ref: 51.00.10

Section: Cutting table and feeding elevator CUTTING TABLE'S COMMON PARTS

Fig.	P/n	QTY	Name
Notes: [5435H]			
4	R687106	1	support
5	6598504	2	wing nut
6	7400030	10	washer
7	R678333	1	stopper
17	6506234	30	nut
37	R594817	2	support
38	8020236	2	reflector
40	6593838	5	nut
42	6211067	5	screw
54	R689393	1	plate
55	R689394	1	plate
			RIGHT-HAND SIDE
56	7268607	4	block
62	R691390	2	guard
63	0812714	2	plate
64	6598704	2	nut
65	6221467	2	screw







Thank you so much for reading. Please click the "Buy Now!" button below to download the complete manual.



After you pay.

You can download the most perfect and complete manual in the world immediately.

Our support email:

ebooklibonline@outlook.com