

Section: B0 - ENGINE Ref: B0.00.3 (1)

DEUTZ ENGINE 228 kW / 310 CV

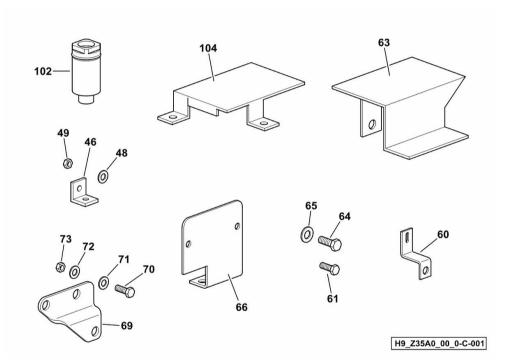
Fig.	P/n	QTY	Name

Notes:

TCD 2013 L06-4V [5690 H COM 3 ->13500]

25007609 1 engine TCD 2013 L06-4V

ON ORDERING PLEASE ENGINE NO. REQUIRED



Name

QTY

Section: B0 - ENGINE ACCESSORIES

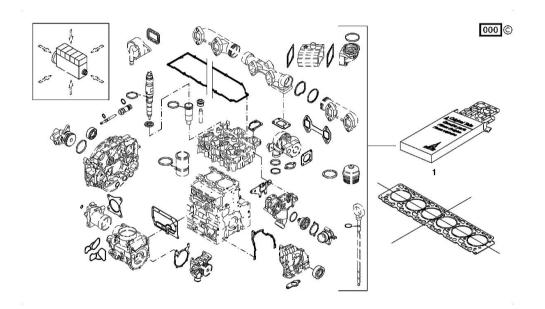
Ref: B0.00.9 (1)

Fig.

Notes: TCD 2013 L06-4V [5690 H COM 3 ->13500]

P/n

46	16006188	1	angular
48	01102797	2	washer 6, d128
49	01112813	2	nut m 6
60	16062441	1	square
61	01112264	1	screw m 6 x 20, d933
63	16062706	1	guard
64	01112299	1	screw m 8 x 12, d933
65	01102799	1	washer 8, d128
66	16062978	1	guard
69	0.017.5544.0	1	bracket
70	2.0114.207.2	2	screw m 8 p.1.25 x 20
71	2.1474.009.2	1	spring washer 8
72	2.1310.004.2	2	flat washer 8.4x17
73	2.1120.005.2	1	nut m 8 p.1.25
102	16064238	1	vent
104	16064187	1	small guard



Section: B0 - ENGINE

Ref: B0.01.0

SERIE GUARNIZIONI

Fig.	P/n	QTY	Name

Notes:

[5690 H COM 3 ->13500]

Engine serial number:

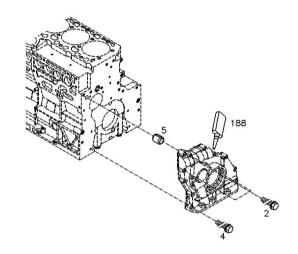
10547567 10567964 10599928 10599929 10599935 10615380 10619643 10629949 10629950 10629955 10634618

02937644 1 gasket set

THE KIT DOES NOT CONTAIN ALL THE GASKETS:

SEE SM 0199-99-9449





0511 0019

5690 H COM 3 ->13500

Section: B0 - ENGINE

FASTENINGS

Fig.	P/n	QTY	Name
			•

Ref: B0.01.1


Notes:

000 ©

[5690 H COM 3 ->13500]

Engine serial number: 10547567 10567964 10599928 10599929 10599935 10615380 10619643 10629949 10629950 10629955 10634618

2	01180114	3	screw
			EN 1662 -F-M8X70-10.9-GESCHW
4	01143362	8	screw
			EN 1662 -F-M8X35-10.9-A4C
5	01181406	1	bushing
			H 2341 -B11X8-FE/ZN12C*
6	04294952	1	gasket
188	01016122	1	gasket
			H 0699 -DEUTZDW67-250ML



Section: B0 - ENGINE

Ref: B0.01.6

SERIE GUARNIZIONI

Fig.	P/n	QTY	Name

Notes:

[5690 H COM 3 ->13500]

Engine serial number: 10547567 10567964 10599928 10599929 10599935 10615380 10619643

02937481

gasket set

THE KIT DOES NOT CONTAIN ALL THE GASKETS:

SEE SM 0199-99-9449

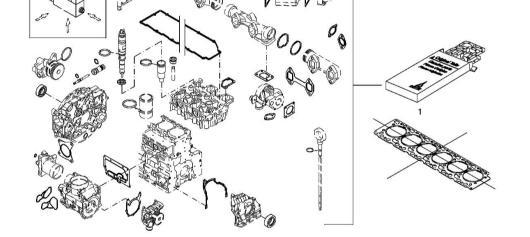
Section: B0 - ENGINE

001 ©

SERIE GUARNIZIONI

Ref: B0.01.8





Section: B0 - ENGINE

01181439

Ref: B0.01.9

BLEEDING TUBE

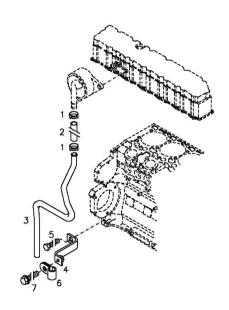
Fig.	P/n	QTY	Name
Notes: [5690 H C	COM 3 ->13500]		
Engine se 10547567	rial number:		
1	01178750	2	clamp DIN 3021 -A-29X15
2	01178053	1	rubber tube H 3407 -22X29X65
3	04903157	1	tube
4	04903847	1	support
5	01127056	1	screw DIN 933 -M12X20-10.9-A4C
6	01176230	1	fascia

screw

H 3223 -C22X15-ST/MVQ-1-70

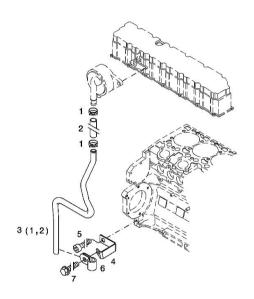
EN 1662 -F-M6X16-10.9-ZNAL-A











Section: B0 - ENGINE

Ref: B0.01.11

BLEEDING TUBE

Fig.	P/n	QTY	Name

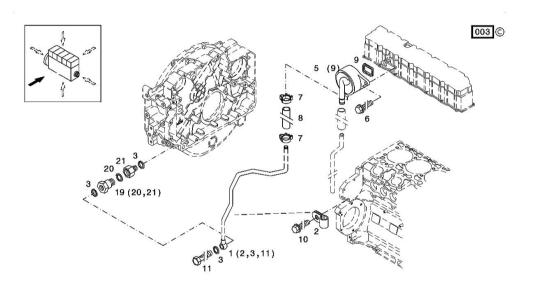
Notes:

[5690 H COM 3 ->13500]

Engine serial number: 10567964 10599928 10599929 10599935 10615380 10619643 10629949 10629950 10629955 10634618

1	01178750	2	clamp
			DIN 3021 -A-29X15
2	01183057	1	rubber sleeve
			H 3407 -F22X30X65EAM*
3	04905322	1	tube
			WITH POS 1,2
4	04906422	1	bracket
5	01110746	1	screw m 12 x 20
			ISO 4762 -M12X20-8.8-A4C
6	01176230	1	fascia
			H 3223 -C22X15-ST/MVQ-1-70
7	01181439	1	screw
			EN 1662 -F-M6X16-10.9-ZNAL-A





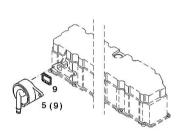
Section: B0 - ENGINE

Ref: B0.01.14

CRANKCASE BREATHER

Fig.	P/n	QTY	Name
NT 4			
Notes: 15690 H C	COM 3 ->13500]		
[505017-6			
1	04905228	1	tube
			WITH POS (2,3,11)
2	01175559	3	fascia
			H 3223 -C8X15-ST/MVQ-1-70
3	01118673	3	oil seal
			DIN 7603 -A12X15,5-CU
5	04905110	1	breather
			WITH POS 9
6	01181432	2	screw m8x30
			EN 1662 -F-M8X30-10.9-ZNAL-A
7	01180071	2	fascia
			H 3461 -F-14,0/8
8	01174783	1	rubber tube
			H 3430 -A8X14X70
9	04298547	1	rubber plug
10	01181442	1	screw m6x12
			EN 1662 -F-M6X12-10.9-ZNAL-A
11	01119241	1	pipe union m 12 p.1.5
			DIN 7643 -8
19	04905469	1	pipe fitting
			WITH POS (20,21)
20	01118737	1	oil seal 22 x 27
			DIN 7603 -A22X27-CU
21	04904834	1	adapter





Section: B0 - ENGINE

Ref: B0.01.15

CRANKCASE BREATHER

Fig.	P/n	QTY	Name

Notes:

[5690 H COM 3 ->13500]

Engine serial number:

10547567 10567964 10599928 10599929 10599935 10615380 10619643 10629949 10629950 10629955 10634618

5 04905110 1 breather WITH POS.... 9 04298547 1 rubber plug



1/1

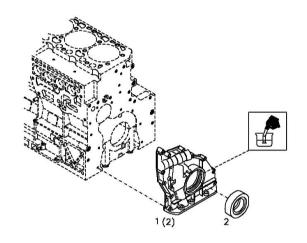
Section: B0 - ENGINE

Ref: B0.01.18

FRONT COVER

Fig.	P/n	QTY	Name
Notes: [5690 H 0	COM 3 ->13500]		
1	04904956	1	flange WITH POS (2)
2	04253373	1	oil seal





000 ©

Thank you so much for reading.

Please click the "Buy Now!"

button below to download the complete manual.



After you pay.

You can download the most perfect and complete manual in the world immediately.

Our support email: ebooklibonline@outlook.com